

RE 18331-10/04.23 Replaces: RE 18331-10/07.11

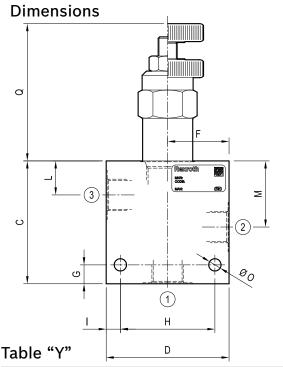
Flow control, 3-way pressure compensated combination type partially adjustable

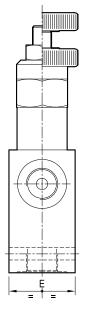
Common cavity

Cartridge style in manifold

VRFC-10A - C

ON.10 - K - X - Y - Z - W





Technical data

Flow: adjustable (see table	Flow: adjustable (see table "Z" and performance graph) $% \left(\left({{{\mathbf{x}}_{i}}} \right) \right)$			
Max operating pressure for steel body:	350 bar	(5000 psi)		
Max operating pressure for aluminium body:	210 bar	(3000 psi)		

To order only manifold see data sheet RE 18325-85



PORT SIZE Max Flow DIMENSIONS mm (Inches) Cavity Y l/min 1 - 2 - 3 С D Е F G Н L L Μ 0 Q (gpm) SIZE 08 32.5 (1.28) 65 (2.56) 65 (2.56) 35 (1.38) 50 (1.97) 7.5 (0.3) 35 (1.38) 6.5 (0.26) 10 18 09 G 1/4 (0.71)<u>(0.39)</u> SIZE 65 (2.56) 65 (2.56) 32.5 (1.28) 7.5 (0.3) 35 (1.38) 6.5 (0.26) 73 (2.87) see 35 10 50 18 02 G 3/8 (1.38) (0.71) table "Z" (0.39)(1.97)10 6.5 (0.26) 70 (2.76) 35 (1.38) 35 (1.38) 50 (1.97) 70 (2.76) 15 (0.59) 10 18 (0.39) (0.71) 35 (1.38) 03 G 1/2 SIZE 12 SIZE 16 SIZE 20

Cartridge style

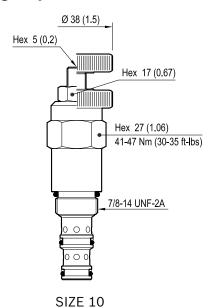


Table "K"		к					
DE	04	04	01	Х	85	Z	VRFC-10A
CO							
CARTRIDGE CODE							
RTRI							
CA							

Table "X"

Х	ADJUSTMENTS		
03	Leakproof hex. socket screw		
04	Handknob		

mm (inches)

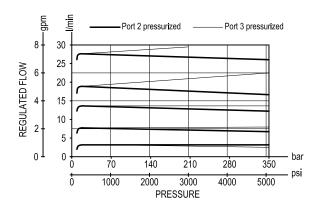
CARTRIDGE TECHNICAL DATA

Common cavity: CA-10A-3N For other details see data sheet RE 18321-17

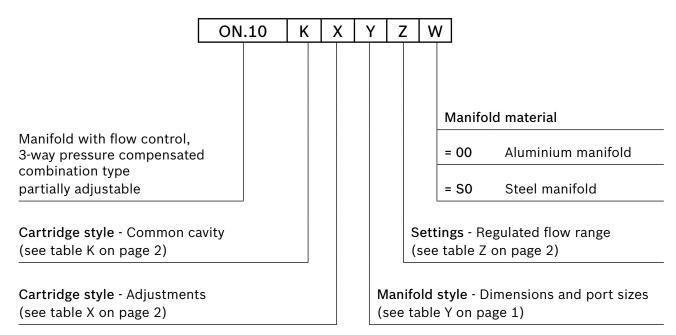
Table "Z"

	REGULATED FLOW RANGE					
Z	SIZE 08	SIZE 10	SIZE 12	SIZE 16	SIZE 20	
	l/min (gpm)	l/min (gpm)	l/min (gpm)	l/min (gpm)	l/min (gpm)	
02		1.5-2.5 (0.4-0.66)				
04		3-4.2 (0.79-1.11)				
06		4-5.8 (1.06-1.53)				
08		5.5-7.8 (1.45-2.06)				
09		6.5-9.5 (1.72-2.51)				
11		7.5-11 (1.98-2.91)				
14		9.5-14 (2.51-3.70)				
20		13-20 (3.44-5.28)				
26		19-26 (5.02-6.87)				

Performance graphs



Ordering code



Preferred types (readily available)

Туре	Material number	Туре	Material number
ON1001030204S0	R934004139		
ON1001030211S0	R934004140		
ON1001030226S0	R934004095		
ON100103031100	R934004299		
ON100103032000	R934004300		
Further types available by rea	quest		

Bosch Rexroth Oil Control S.p.A. Via Leonardo da Vinci 5 P.O. Box no. 5 41015 Nonantola – Modena, Italy Tel. +39 059 887 611 Fax +39 059 547 848 integrated-circuits@oilcontrol.com www.boschrexroth.com © This document, as well as the data, specifications and other information set forth in it, are the exclusive property of Bosch Rexroth Oil Control S.p.a.. It may not be reproduced or given to third parties without its consent.

The data specified above only serve to describe the product. No statements concerning a certain condition or suitability for a certain application can be derived from our information. The information given does not release the user from the obligation of own judgment and verification. It must be remembered that our products are subject to a natural process of wear and aging. Subject to change.