

Relief, direct acting poppet type differential area Special cavity, 004

VSD-350



Description

Flow is blocked from 2 to 1 until pressure increases to meet the selected valve setting, lifting the poppet from its seat and allowing relief flow through 1 to tank. Pressure at 1 is additive to the relief setting of the valve. The combination of stable poppet design and hardened seat provide excellent response, hysteresis and leakage characteristics.

04.15.04 - X - 99 - Z

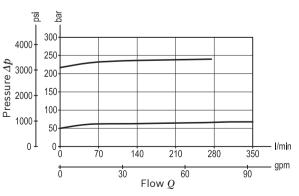
RE 18318-22 Edition: 03.2016 Replaces: 09.2009

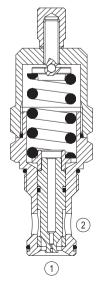
Technical data			
Max. operating pressure port 2 (P)	210 bar (3000 psi)		
Max. pressure admitted port 1 (T)	140 bar (2000 psi)		
Max. flow	350 l/min (93 gpm)		
Max. internal leakage ¹⁾	15 drops/min.		
Fluid temperature range	-30 to 100 °C (-22 to 212 °F)		
Installation torque	245 - 264 Nm (181 - 196 ft-lbs)		
Weight	1.5 kg (3.3 lbs)		
Special cavity	004 (see data sheet 18325-75)		
Lines bodies and standard assemblies	Please refer to section "Hydraulic integrated circuit" or consult factory		
Seal kit ²⁾	Code: RG004020520100		
	material no: R930001696		
Fluids	Mineral-based or synthetics with lubricating properties at viscosities of 10 to 500 mm²/s (cSt)		
Recommended degree of fluid contamination	Nominal value max. 10µm (NAS 8) / ISO 4406 19/17/14		
Installation position	No restrictions		
Other Technical Data	See data sheet 18350-50		

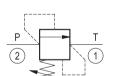
1) At 80% of pressure setting

2) Only external seals for 10 valves

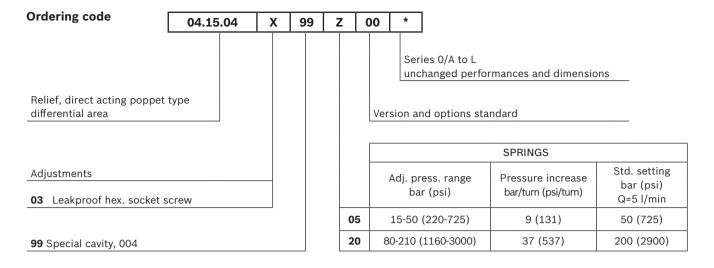
Characteristic curve







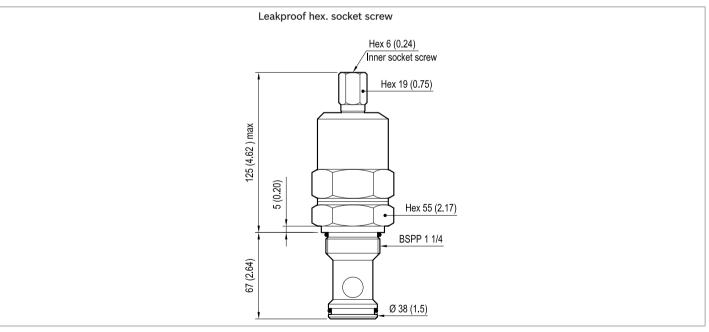




Preferred types

Туре	Material number	Туре	Material number
04150403990500A	R930000377		
04150403992000A	R901113637		

Dimensions



Bosch Rexroth Oil Control S.p.A.

Via Leonardo da Vinci 5 P.O. Box no. 5 41015 Nonantola – Modena, Italy Tel. +39 059 887 611 Fax +39 059 547 848 compact-hydraulics-cv@boschrexroth.com www.boschrexroth.com/compacthydraulics © This document, as well as the data, specifications and other information set forth in it, are the exclusive property of Bosch Rexroth Oil Control S.p.a.. It may not be reproduced or given to third parties without its consent. The data specified above only serve to describe the product. No statements concerning a certain condition or suitability for a certain application can be derived from our information. The information given does not release the user from the obligation of own judgment and verification. It must be remembered that our products are subject to a natural process of wear and aging. Subject to change.